

Ergonomic Apex Wheel Swivel Braked Castor Top Plate Fitting 100-3360-APEX/SWB

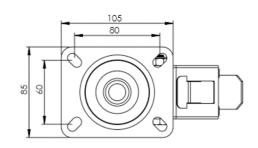
These doughnut-shaped wheels were designed to provide the lowest possible roll resistance, making pulling or pushing them an easy task. They have an anti-flutter design and the wheel finish is kind to floors. These wheels come in a 3360 series frame.

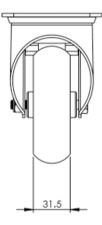


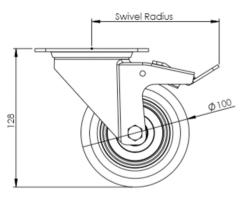
Technical Specifications

	Colour	Orange
0	Hardness of Tread	87 Shore A
KG	Load Capacity (kg)	181
KG X4	Max Load Capacity of 4 Castors	585
	Plate Dimension Length (mm)	105
	Plate Dimension Width (mm)	85
	Plate Hole Centres Length (mm)	80/77
The second se	Plate Hole Centres Width (mm)	60
*	Plate Hole Diameter	8
3	Swivel Radius	123
<u>I</u>	Thread Material	No
\$J	Total Castor Height	128
	Tread Width (mm)	32
\bigcirc	Wheel Centre	Aluminium
\odot	Wheel Colour	Orange
\odot	Wheel Diameter(mm)	100
\odot	Wheel Material	Polyurethane

Dimensions







Email: sales@rosscastors.co.uk

Ross Handling 1 Tuxford Road Leicester LE4 9TZ