

200mm Heavy Duty Directional Lock Castor with Polyurethane Wheel 200-5000-PAL/D

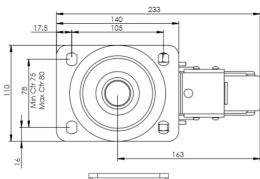
Directional Lock added to our 200mm polyurethane castors. Directional lock is a way of making a swivel castor into a fixed castor temporarily - by locking the swivel head but not the wheel which means castor moves in one direction. Directional lock castors are great for cornering or pivoting. Can be added to just one trolley wheel - usually front left of the trolley if left cornering or front right if right cornering.

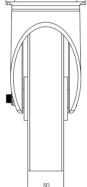


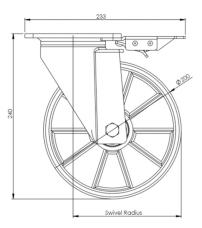
Technical Specifications

¢.	Bearing Type	Ball Journal
5	Colour	No
0	Hardness of Tread	92 shore A
KG	Load Capacity (kg)	800
KG X4	Max Load Capacity of 4 Castors	2400
	Plate Dimension Length (mm)	140
	Plate Dimension Width (mm)	110
	Plate Hole Centres Length (mm)	105
	Plate Hole Centres Width (mm)	80/75
*	Plate Hole Diameter	10
Ş.	Product Type	Top Plate Castors
5	Swivel Radius	160
	Temperature Range	-20 min to +60 max
<u>.</u>	Thread Material	No
<u>1</u>	Total Castor Height	240
U+		240
	Tread Width (mm)	50
-	-	
$\rightarrow \square_{\leftarrow}$	Tread Width (mm)	50
$\rightarrow \square_{\leftarrow}$	Tread Width (mm) Wheel Centre	50 Aluminum

Dimensions







Email: sales@rosscastors.co.uk

Ross Handling 1 Tuxford Road Leicester LE4 9TZ